



Digital Business Convention for Advanced Materials & Plastics

NOVEMBER 24-26 , 2020 | Online event



Conferences
online



Pre-arranged
BtoB meetings



Virtual
exhibition

 Create my visitor account

 VISIT THE FAIR

 Create my exhibitor account



@InnomatPlastics Virtual platform
Exhibitors tutorial

**The deadline to create your virtual booth is November 20th at 13:00 hrs
CST: Central Standard Time (North America)**



You attend as:

Exhibitor

- ▶ Sign up
- ▶ Support
- ▶ Configure booth
- ▶ Chatroom
- ▶ Booth activity
- ▶ Statistics
- ▶ Video Library
- ▶ See & Contact exhibitors
- ▶ Join Conferences

Sign up

Exhibitor

The screenshot shows the website's login and registration interface. At the top, there's a navigation bar with links for HOME, CONTACT, REGISTRATION, LOGIN, and a language selector (EN). A yellow arrow points to the REGISTRATION link. Below the navigation bar, the website's logo is displayed. A login modal is open, featuring a 'LOG IN:' section with fields for Email and Password, and a 'Log in' button. To the right of the login section, there's a 'Not yet registered?' section with two buttons: 'Create my visitor account' and 'Create my exhibitor account'. Below the login modal, the 'EXHIBITOR REGISTRATION' form is visible. It is divided into three main sections: 1/ PERSONAL INFORMATION, 2/ COMPANY / ORGANISATION, and 3/ VALIDATION. Section 1 includes fields for Civil status (dropdown), First name, Last name, Job title, Email, Password, Repeat password, and Languages (dropdown). Section 2 includes fields for Name, Type (dropdown), Country (dropdown), Postal code, City, Website, and a section for selecting business sectors (Industrial sector and Materials). Section 3 is currently empty.

Step 1

Start from our [website home page](#) and fill in your details for a first registration!

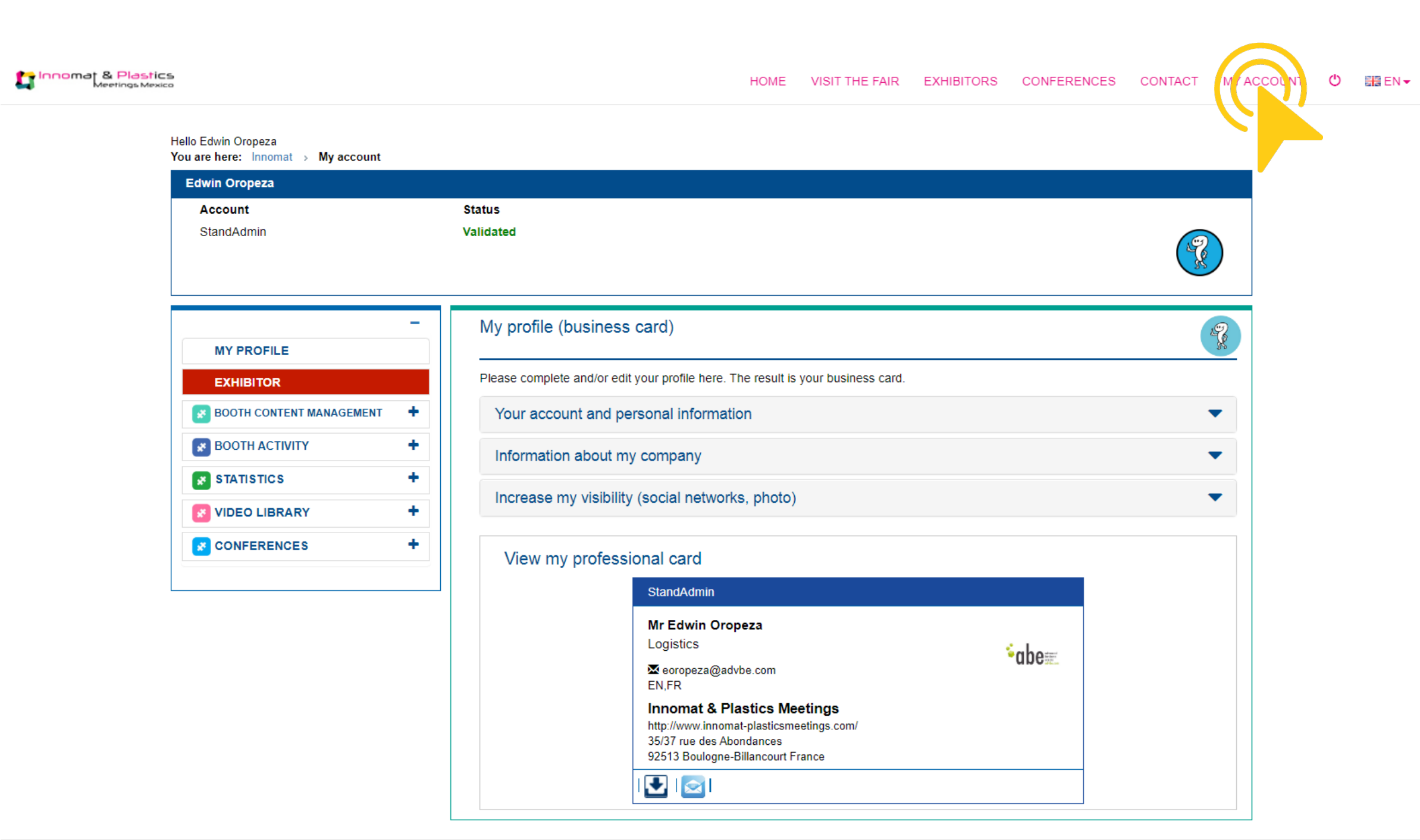
Please conserve your passwords to log in and configure your status as an exhibitor.

The screenshot shows the website's home page. At the top, there's a navigation bar with links for HOME, VISIT THE FAIR, EXHIBITORS, CONFERENCES, CONTACT, MY ACCOUNT, and a language selector (EN). A yellow arrow points to the MY ACCOUNT link. Below the navigation bar, the website's logo is displayed. The main content area features a large banner with the text 'Digital Business Convention for Advanced Materials & Plastics' and 'NOVEMBER 24-26, 2020 | Online event'. Below the banner, there are three icons representing 'Conferences online', 'Pre-arranged BtoB meetings', and 'Virtual exhibition'. At the bottom of the banner, there are three buttons: 'Create my visitor account', 'VISIT THE FAIR', and 'Create my exhibitor account'.

Step 2

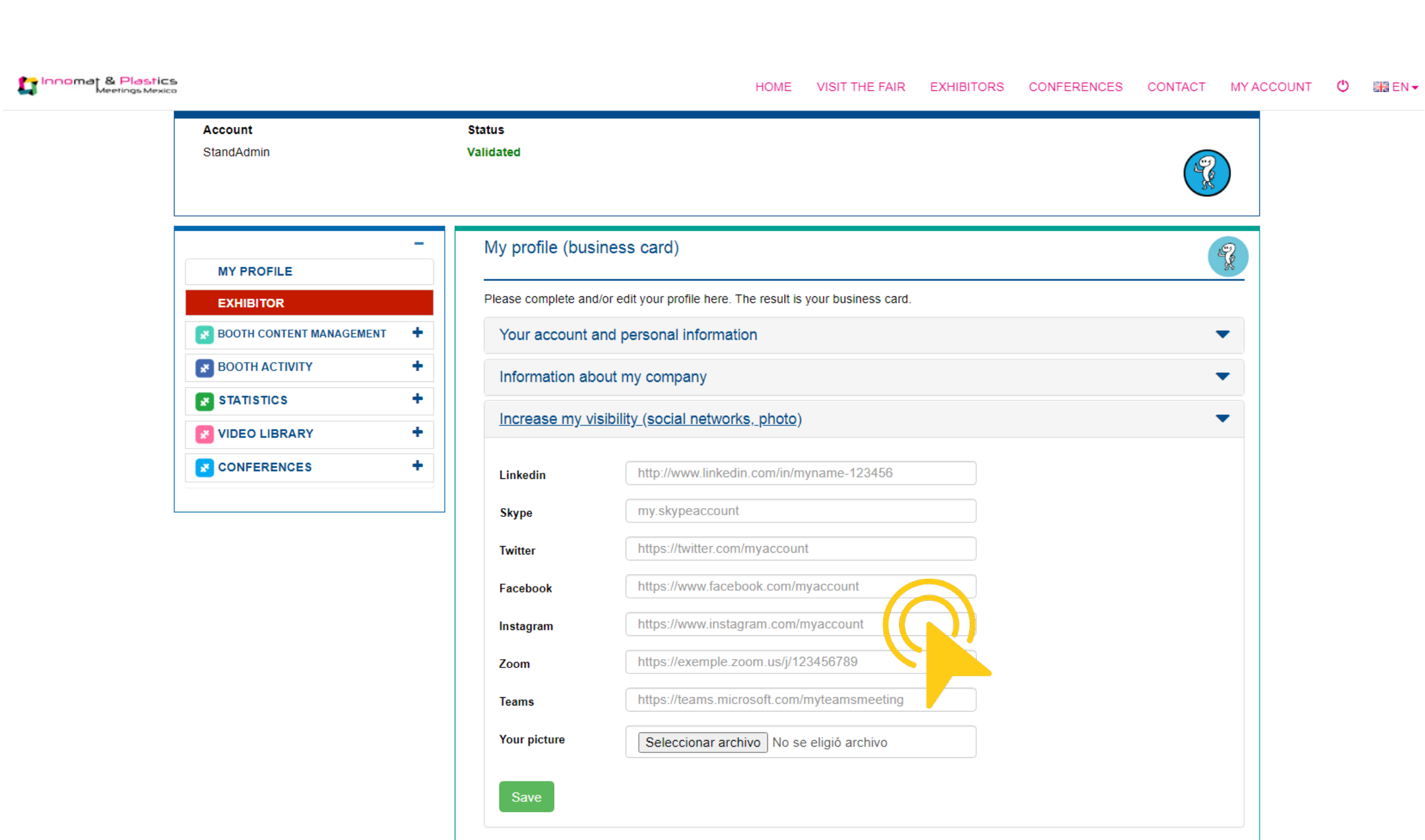
After your log in, this screen will be in front of you.

The options regarding the visit of the fair and the full conference program will be available from the opening session on November 24th at 8:00 hrs.
CST: Central Standard Time (North America).



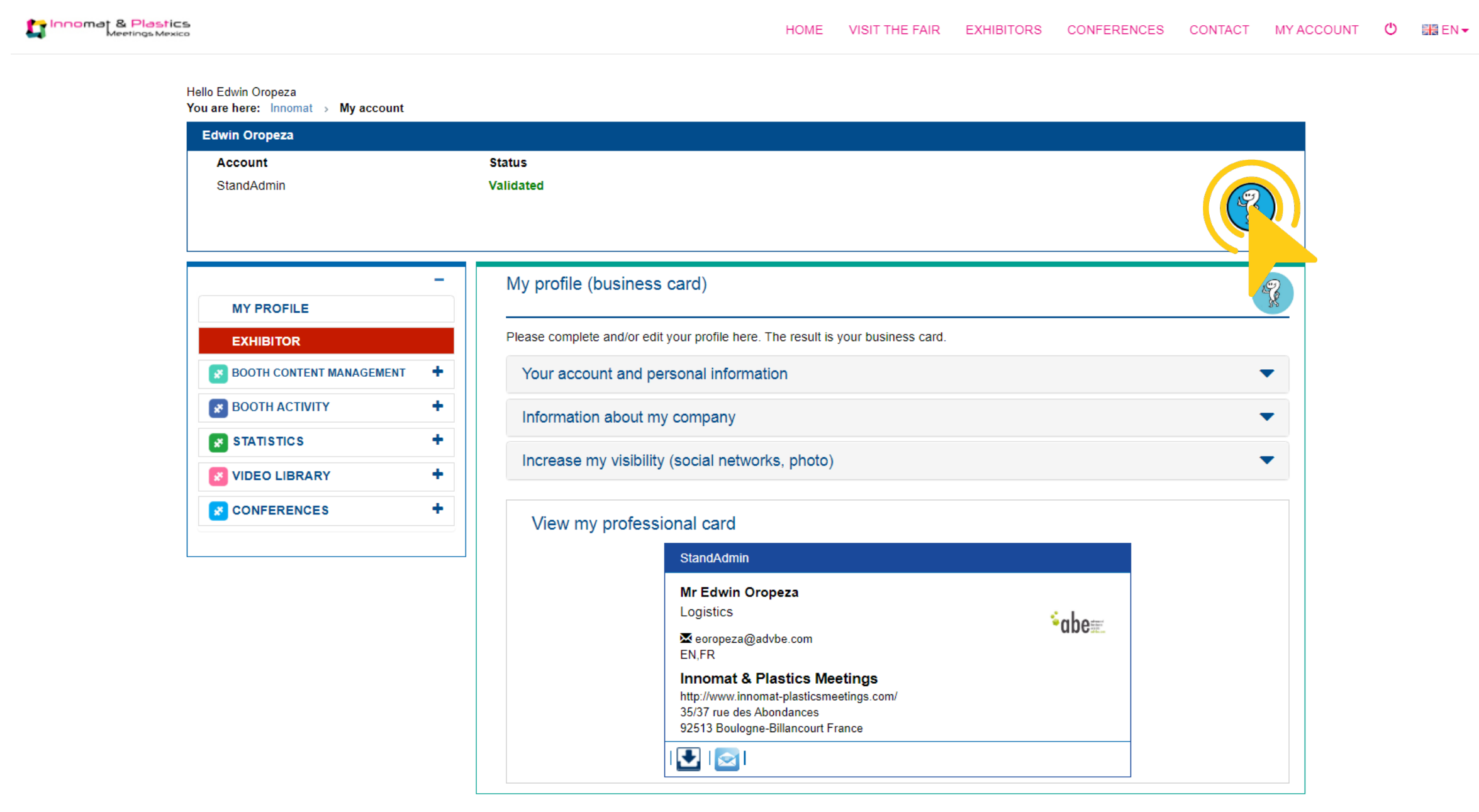
Step 3

Create your **business card** via “my account” & “my profile”: fill in your personal **and company details**.

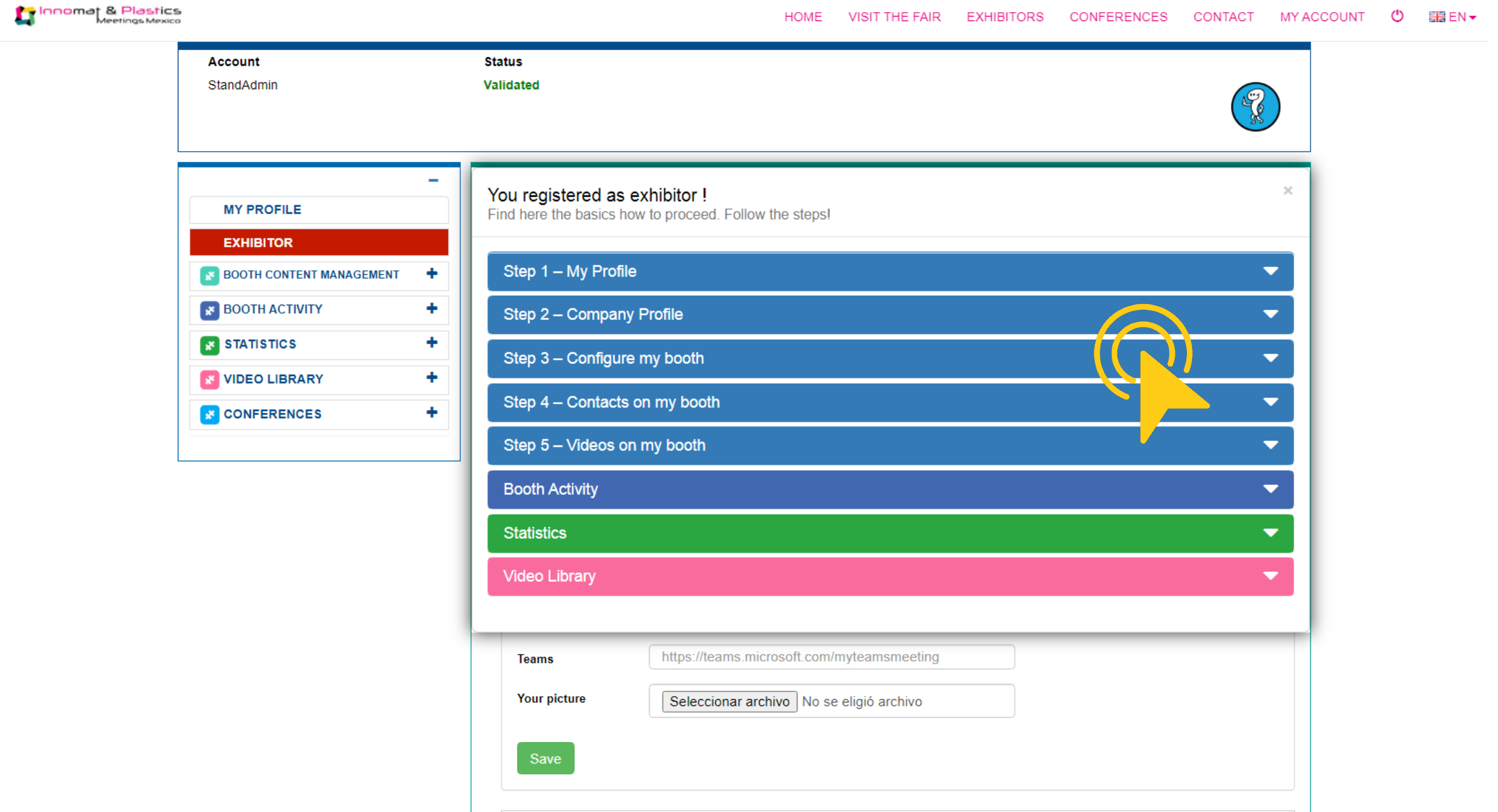


Step 4

Add your **social links** to improve your visibility and your web networks.



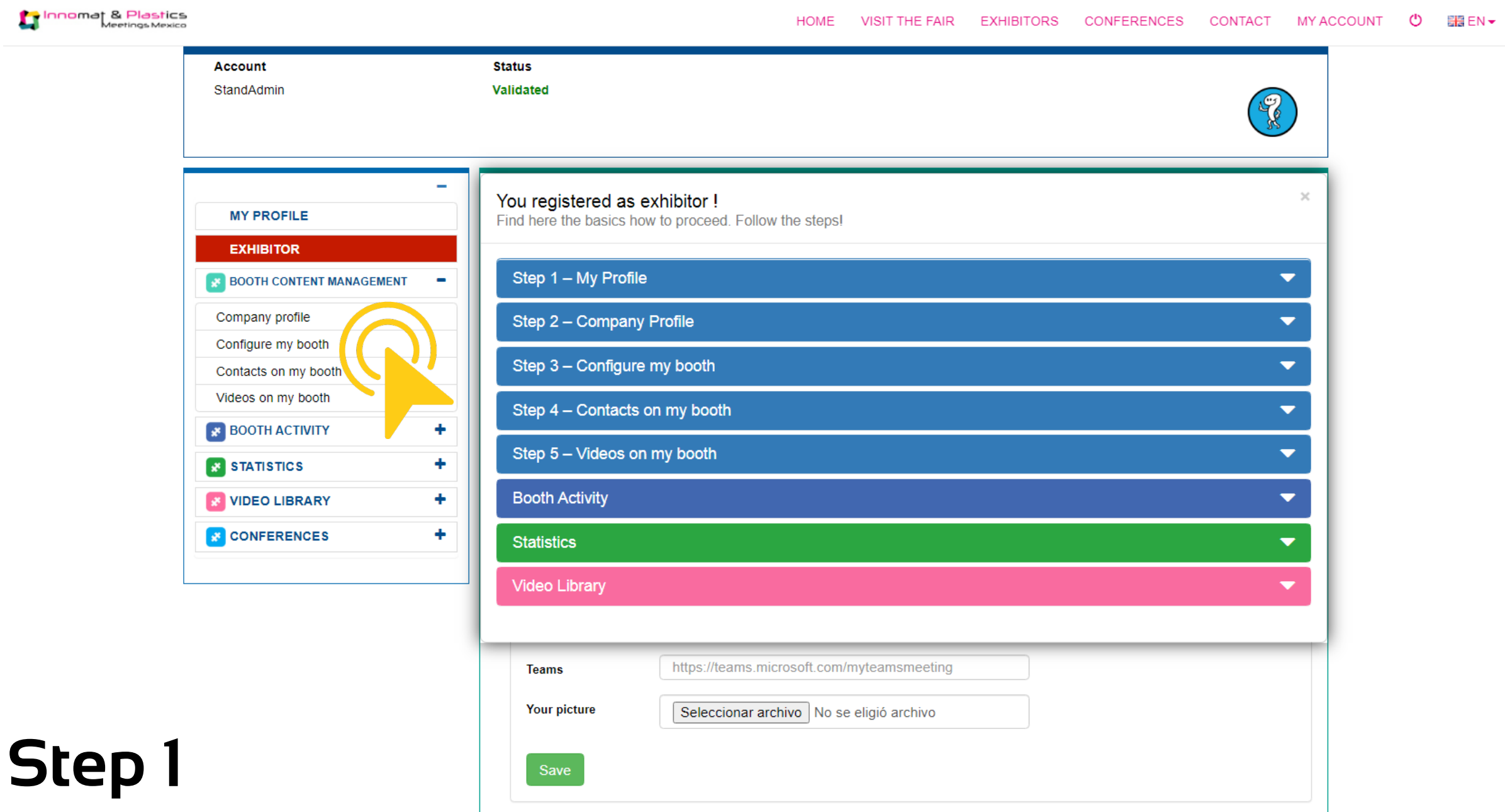
If you need support, please, Click on "helpy" to access a detailed platform help function.



Open the "help topic" and choose the section to visit in order to answer to your profile specific question.

Configure booth

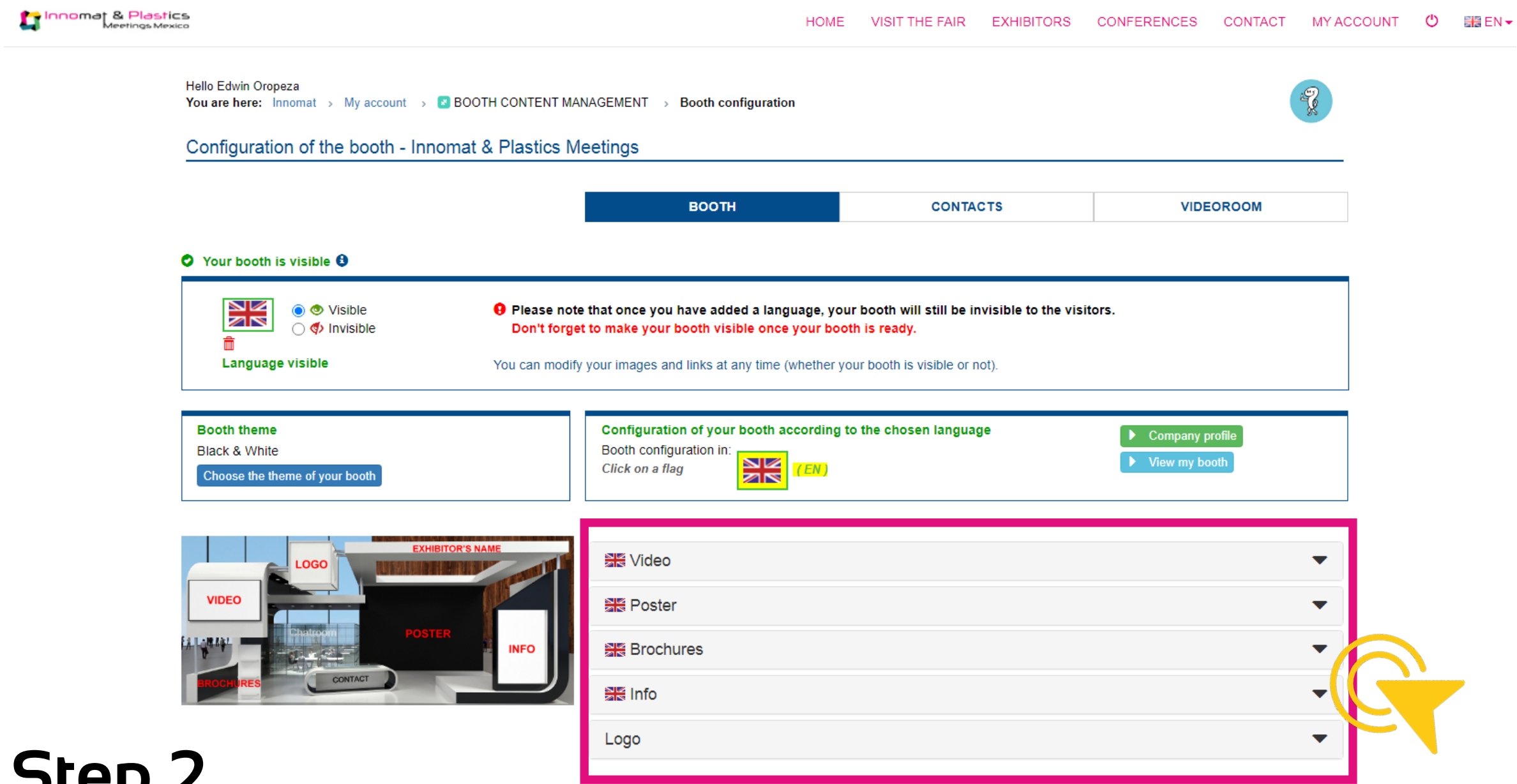
Exhibitor



Step 1

Click on **“Configure my booth”** to build your stand and configure your personal virtual space.

Deadline: November 20th at 13:00 hrs.
CST: Central Standard Time (North America).



Step 2

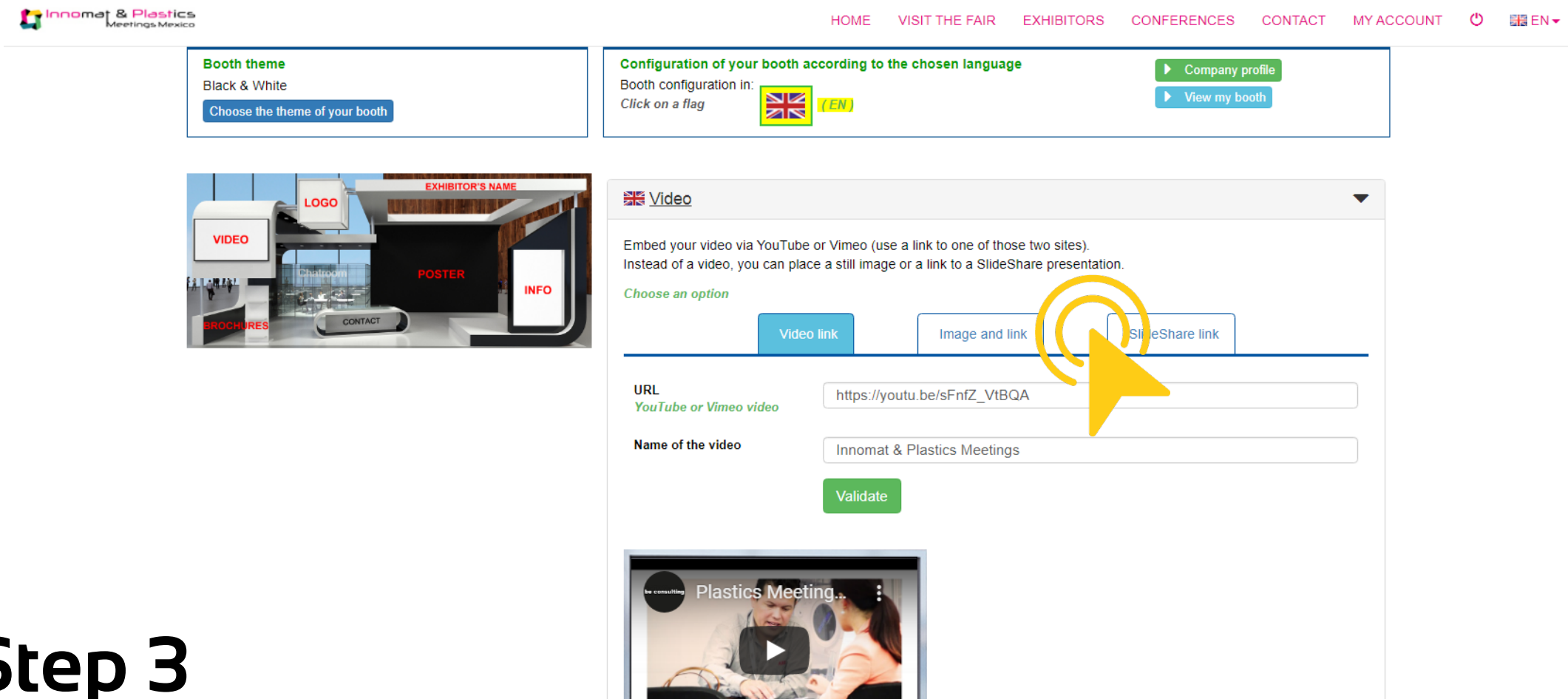
In this page, you can add videos, pdf's documents, links, pictures and contacts on your booth. English language will be automatic.

Please when finish, **make your booth visible** in order to set your virtual presence when the fair will be opened.

Please consider to upload your logo, brochure, video, etc naming them with the name of your company. Generic names like: "banner.jpg", "brochure.jpg", "logo.jpg", etc. will be automatically denied.

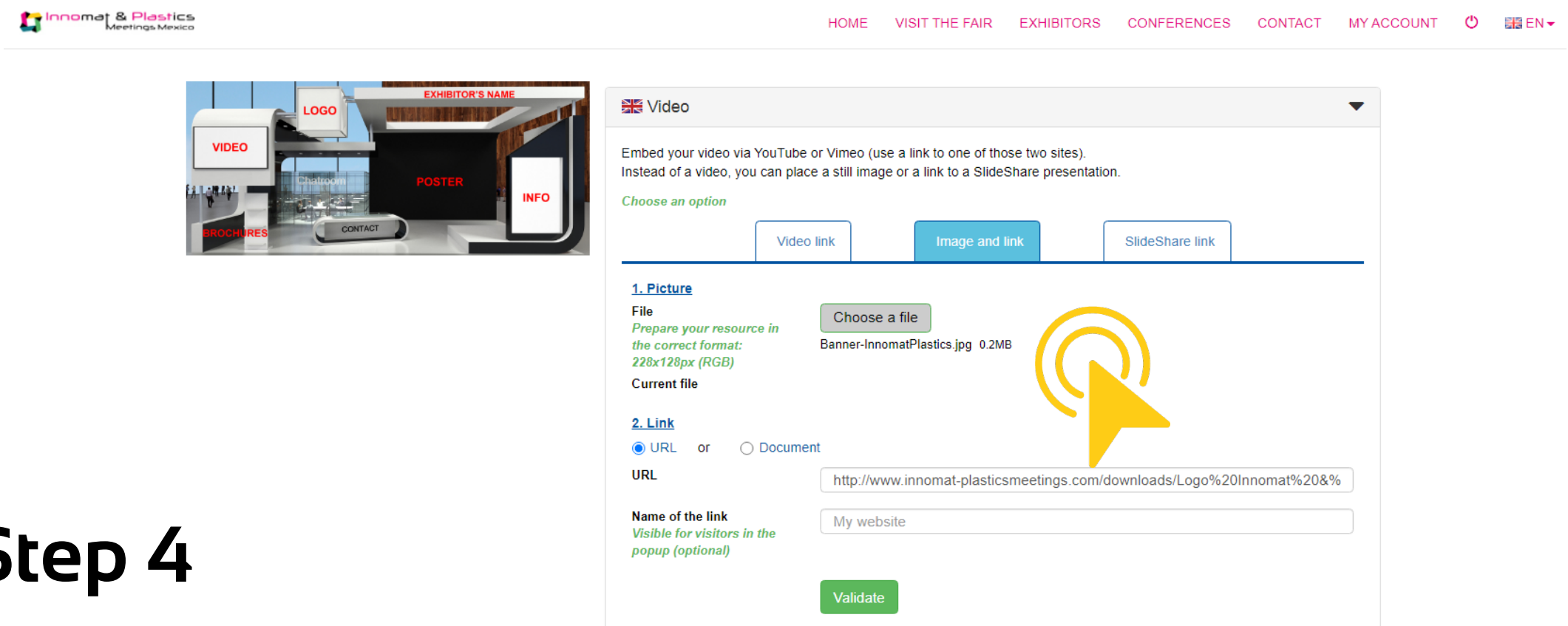
Configure booth

Exhibitor



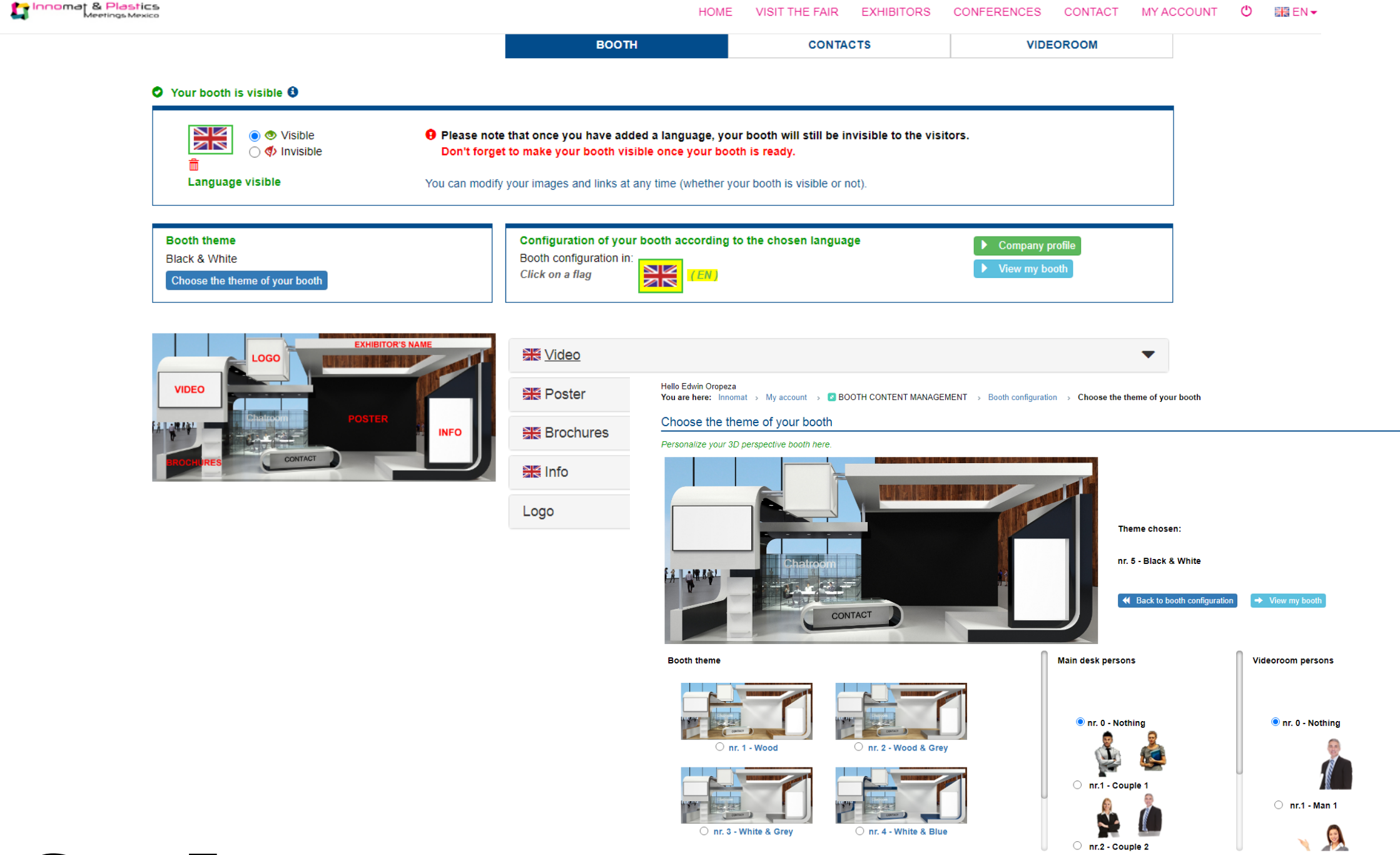
Step 3

To add a **video** you only have to copy a youtube or vimeo link in your page and it will be reproposed in your Booth screen.



Step 4

To add a **picture**, choose a jpg file on your computer in the right format to define the “poster” area of your booth.

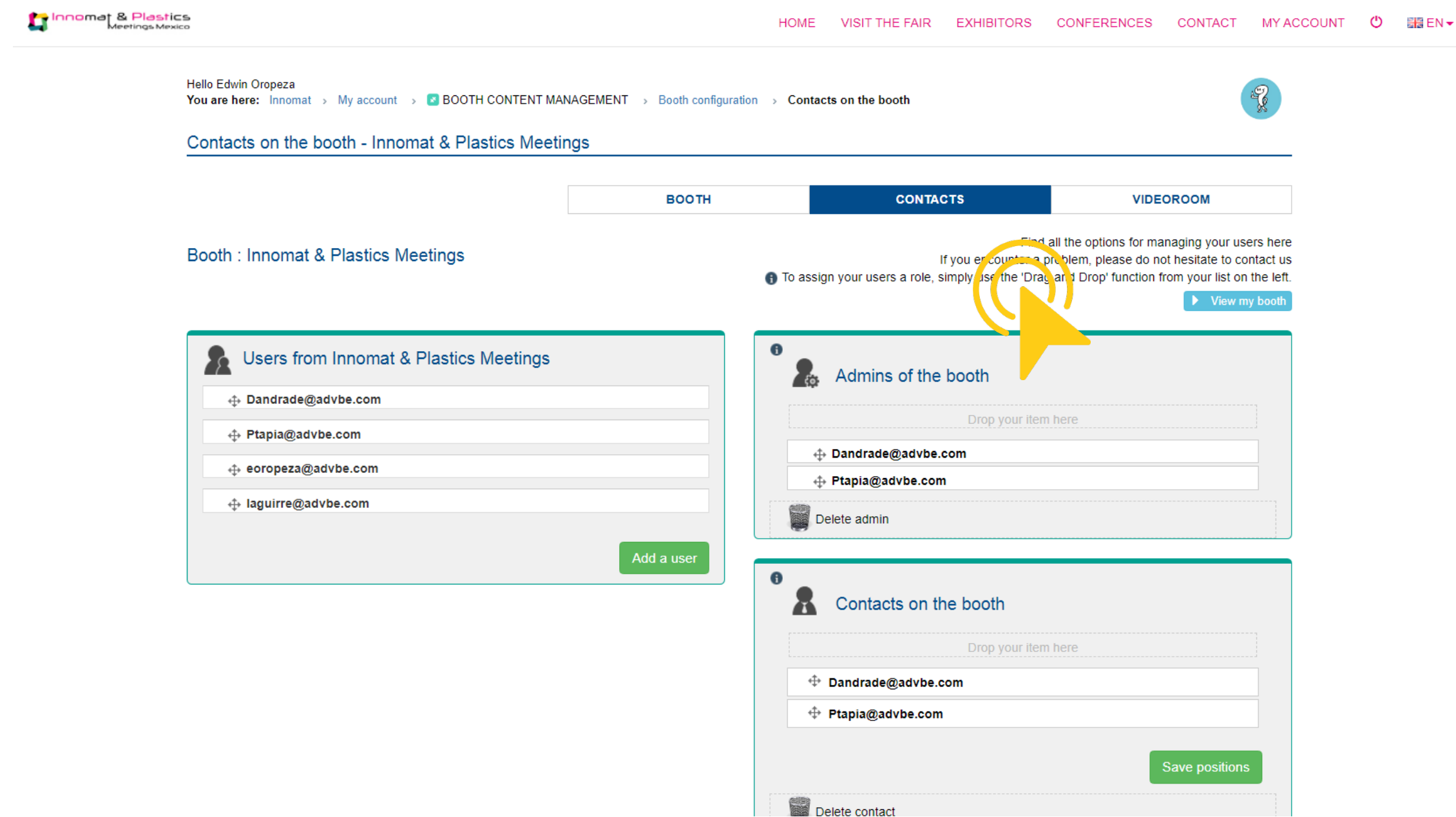


Step 5

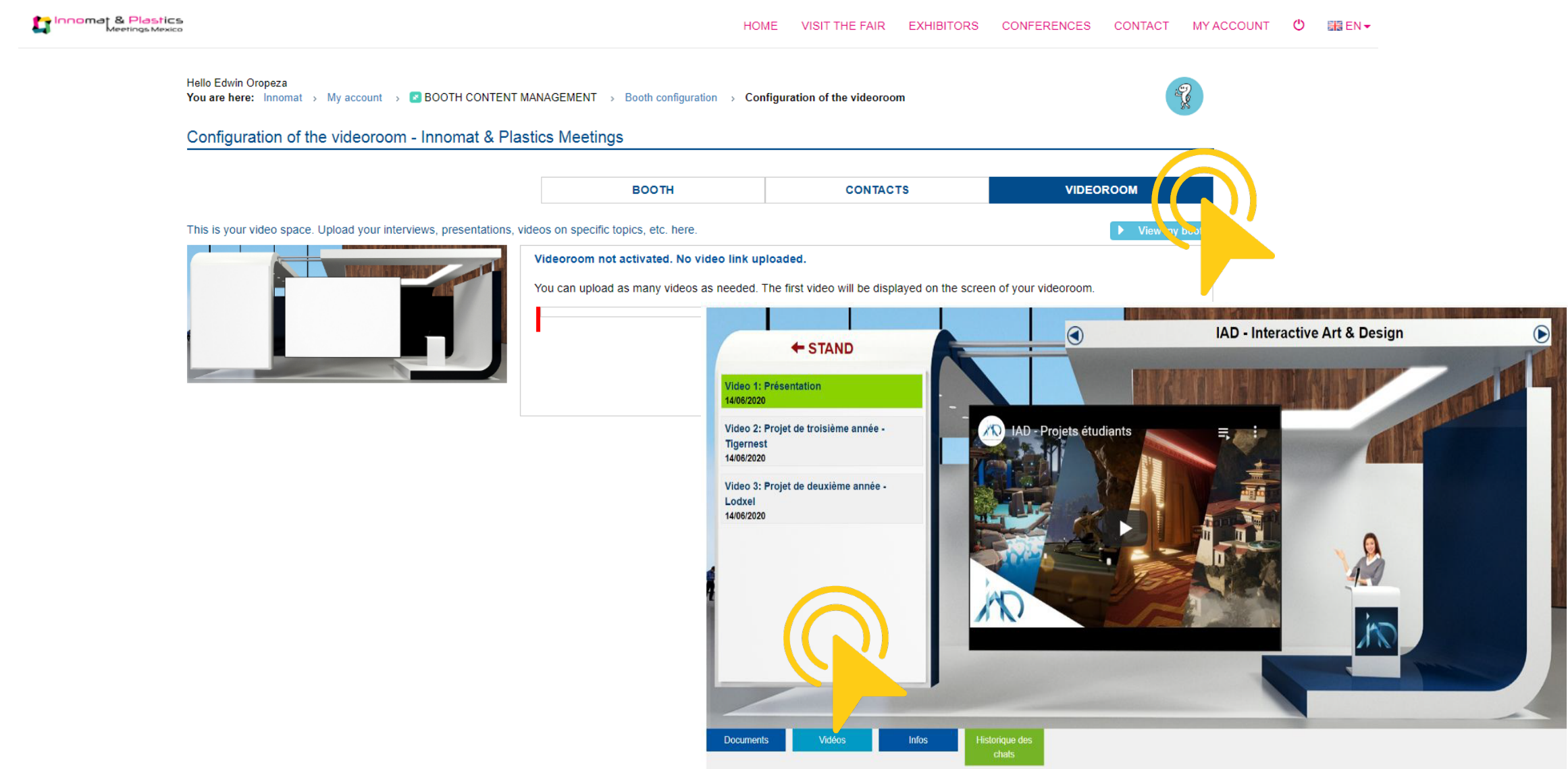
You can also change the “**theme**” of your stand: the design is an important part of your set up, please consider also this aspect to be more attractive for your clients.

Configure booth

Exhibitor



Via **“Contacts”** add new users and give them a role as “admin” or “contact” on the stand.



Via **“Videoroom”** you can add more videos to describe your company and your know how.

The first one would be displayed in your booth meetings.

If more videos will be uploaded, all contents will be shown in the left side of your virtual space and a screen will be displayed in the booth, with direct access to the full selection of video of the specific company you are visiting.

Configure booth

HOME

VISIT THE FAIR

EXHIBITORS

CONFERENCES

CONTACT

MY ACCOUNT

EN

BOOTH

CONTACTS

VIDEOROOM

Your booth is visible

☒

Visible

☐ Invisible

Language visible

Please note that once you have added a language, your booth will still be invisible to the visitors.
Don't forget to make your booth visible once your booth is ready.

You can modify your images and links at any time (whether your booth is visible or not).

Booth theme

Black & White

Choose the theme of your booth

Configuration of your booth according to the chosen language

Booth configuration in:

Click on a flag

(EN)

Company profile

View my booth

Video

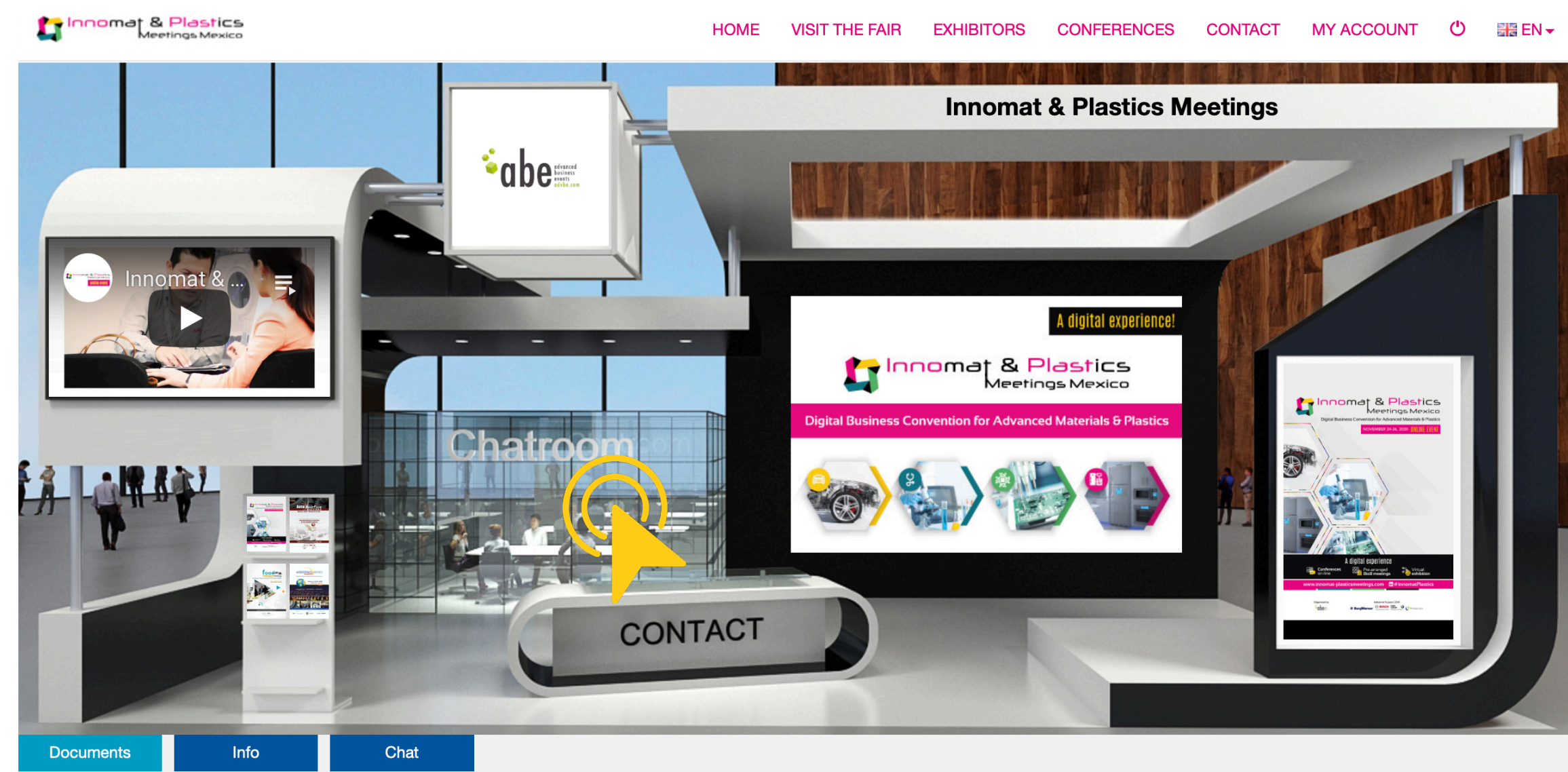
Poster

Brochures

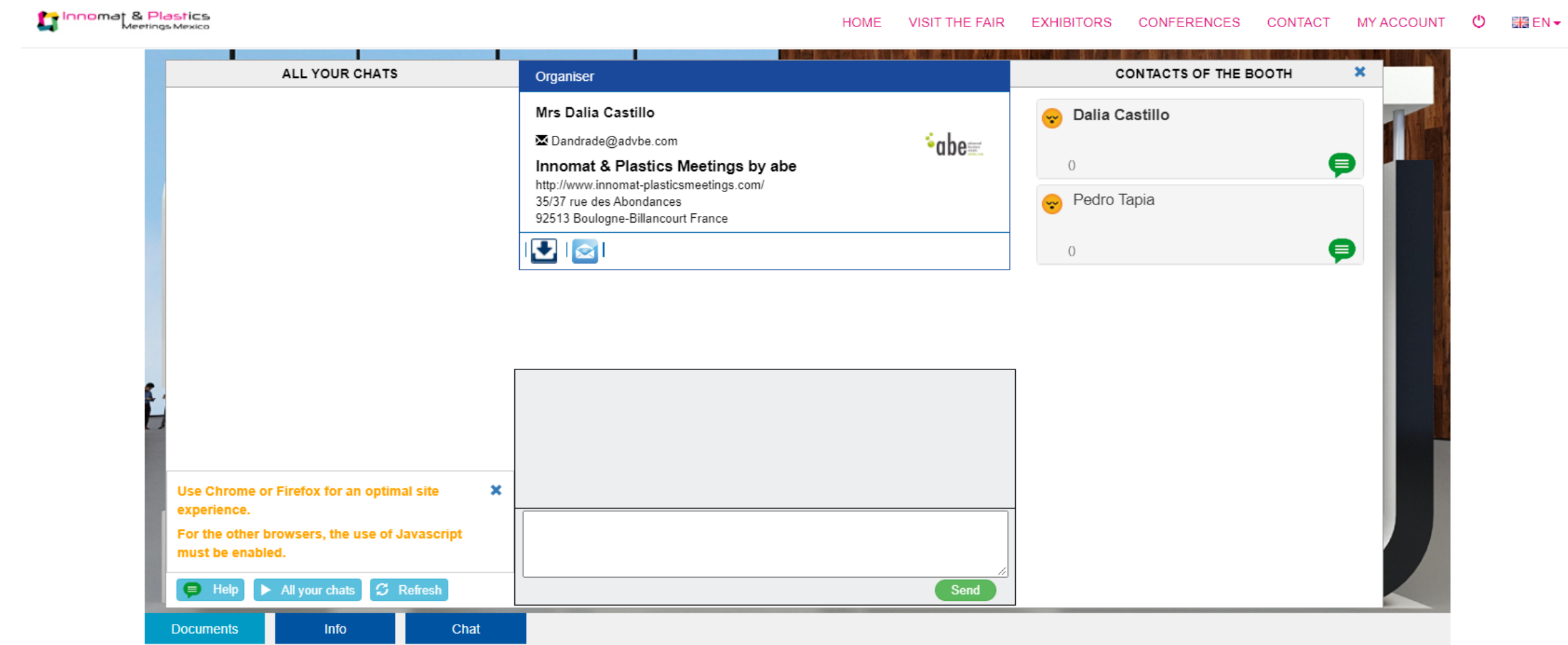
Info

Logo

Finally.... Click on “View my booth” to see the result and make it visible!



Click on **“Chatroom”** to see the contacts on the stand, while click on the option chat in blue on the left to interact directly with the other participants.




The chat is not activated during the set up.
As for the business cards exchange and the access to the webinars program or the expo, these functions will be activated on November 24, 2020 at 8:00 hrs.
CST: Central Standard Time (North America).
Each action will be notified to you by e mail.

Exhibitor

You are here: [Innomat](#) > [My account](#)

Booth activity: this option allows you to recheck business cards submitted to your booth and your chat history.



HOME



VISIT THE FAIR

EXHIBITORS

CONFERENCES

CONTACT

MY ACCOUNT

  EN

Hello Edwin Oropeza

You are here: [Innomat](#) > [My account](#)


Edwin Oropeza

Account

StandAdmin


Status

Validated




MY PROFILE


EXHIBITOR

 BOOTH CONTENT MANAGEMENT


+

 BOOTH ACTIVITY


+

 STATISTICS

+


 VIDEO LIBRARY

+

 CONFERENCES

+

My profile (business card)



Please complete and/or edit your profile here. The result is your business card.

Your account and personal information

Information about my company


Increase my visibility (social networks, photo)

View my professional card

StandAdmin

Mr Edwin Oropeza

Logistics

 eoropeza@advbe.com



EN,FR

Innomat & Plastics Meetings


<http://www.innomat-plasticsmeetings.com/>


35/37 rue des Abondances

92513 Boulogne-Billancourt France

Statistics: click and see all interactive activities related to your virtual presence during the event.





HOME



VISIT THE FAIR

EXHIBITORS

CONFERENCES

CONTACT

MY ACCOUNT

  EN

Hello Edwin Oropeza

You are here: [Innomat](#) > [My account](#)


Edwin Oropeza

Account

StandAdmin


Status

Validated




MY PROFILE


EXHIBITOR

 BOOTH CONTENT MANAGEMENT


+

 BOOTH ACTIVITY


+

 STATISTICS


+

 VIDEO LIBRARY

+

 CONFERENCES

+



My profile (business card)



Please complete and/or edit your profile here. The result is your business card.

Your account and personal information

Information about my company

Increase my visibility (social networks, photo)

View my professional card

StandAdmin

Mr Edwin Oropeza

Logistics

 eoropeza@advbe.com

EN,FR

Innomat & Plastics Meetings

http://www.innomat-plasticsmeetings.com/


35/37 rue des Abondances

92513 Boulogne-Billancourt France


 




Video Library: as an exhibitor, you can upload a video to the video library room of the fair.
Please note: this room is different from the small video room which is linked to your stand and which you configure under **"Videos on my stand"**.




QA Systems Ltd.




The Software Quality Company


 Booth

Company profile







BART Srl




BROCCE BROCCIATURA


 Booth


Company profile






KEYSIGHT TECHNOLOGIES



 Booth

Company profile



ABE

Company profile

Exhibitors: click and see the list of the exhibitors, sorted by name, date, sectors or keywords for a specific selection.



Exhibitors... work in progress!

A view of one of the halls to visit, while exhibitors are preparing their virtual space.
Click on one booth and see the company profile.

Join Conferences

Exhibitor



[HOME](#) [VISIT THE FAIR](#) [EXHIBITORS](#) [CONFERENCES](#) [CONTACT](#) [MY ACCOUNT](#) [EN](#) ▼

Hello Edwin Oropeza

You are here: [Innomat](#) > [My account](#)

Edwin Oropeza	
Account	Status
StandAdmin	Validated

A circular blue icon containing a white cartoon character with a single eye, a small body, and a long, curved tail. The character is standing on its hind legs and waving with its right hand.

MY PROFILE

EXHIBITOR

BOOTH CONTENT MANAGEMENT

BOOTH ACTIVITY

STATISTICS

VIDEO LIBRARY

CONFERENCES

My profile (business card)

Please complete and/or edit your profile here. The result is your business card.

Your account and personal information

Information about my company

Increase my visibility (social networks, photo)

View my professional card

StandAdmin

Mr Edwin Oropeza

Logistics

✉ eoropeza@advbe.com

EN,FR

Innomat & Plastics Meetings

<http://www.innomat-plasticsmeetings.com/>

35/37 rue des Abondances

92513 Boulogne-Billancourt France

Download

Email

Conferences: click and see the conference program of the event.
Conferences will be available to everyone after login.



Digital Business Convention for Advanced Materials & Plastics

NOVEMBER 24-26 , 2020 | Online event



Conferences
online



Pre-arranged
BtoB meetings



Virtual
exhibition

 Create my visitor account

 VISIT THE FAIR

 Create my exhibitor account

Thank you!

GET IN TOUCH WITH OUR TEAM:

Technical support:

Libni AGUIRRE - laguirre@advbe.com +52 55 8663 4010

Edwin OROPEZA - eoropeza@advbe.com +52 55 3547 8696

Sales Team:

Dalia CASTILLO - dandrade@advbe.com +52 55 67 19 30 80

Pedro TAPIA - ptapia@advbe.com +52 55 67 19 30 81